abcam

Product datasheet

Goat Anti-Mouse IgG H&L (Alexa Fluor® 405) preadsorbed ab175661

2 References 2 Images

Overview

Product name Goat Anti-Mouse IgG H&L (Alexa Fluor® 405) preadsorbed

Host species Goat

Target species Mouse

Specificity By immunoelectrophoresis and ELISA this antibody reacts specifically with mouse IgG and with

light chains common to other mouse immunoglobulins. No antibody was detected against non-immunoglobulin serum proteins. Reduced cross-reactivity to bovine, chicken, horse, human, pig, rabbit and rat lgG was detected. This antibody may cross react with lgG from other species.

Tested applications Suitable for: ICC/IF, ELISA, IHC-P, Flow Cyt, IHC-Fr

Minimal

cross-reactivity Chicken, Cow, Horse, Human, Pig, Rabbit, Rat more details

Immunogen The details of the immunogen for this antibody are not available.

Conjugation Alexa Fluor® 405. Ex: 402nm, Em: 421nm

Properties

Form Liquid

Storage instructions Shipped at 4°C. Store at +4°C short term (1-2 weeks). Upon delivery aliquot. Store at -20°C.

Avoid freeze / thaw cycle. Stable for 12 months at -20°C. Store In the Dark.

Storage buffer Preservative: 0.02% Sodium azide

Constituents: 23% Glycerol (glycerin, glycerine), PBS, 1% BSA

Purity Immunogen affinity purified

Purification notes Antiserum was cross adsorbed using bovine, chicken, horse, human, pig, rabbit and rat

immunosorbents to remove cross reactive antibodies. The antibody to mouse IgG was isolated by

affinity chromatography using antigen coupled to agarose beads.

Clonality Polyclonal

Isotype IgG

General notes We recommend storage time at 4°C should be minimal, since this may affect the signal strength.

Alexa Fluor[®] is a registered trademark of Molecular Probes, Inc, a Thermo Fisher Scientific Company. The Alexa Fluor[®] dye included in this product is provided under an intellectual property license from Life Technologies Corporation. As this product contains the Alexa Fluor[®] dye, the purchase of this product conveys to the buyer the non-transferable right to use the purchased product and components of the product only in research conducted by the buyer (whether the buyer is an academic or for-profit entity). As this product contains the Alexa Fluor[®] dye the sale of this product is expressly conditioned on the buyer not using the product or its components, or any materials made using the product or its components, in any activity to generate revenue, which may include, but is not limited to use of the product or its components: in manufacturing; (ii) to provide a service, information, or data in return for payment (iii) for therapeutic, diagnostic or prophylactic purposes; or (iv) for resale, regardless of whether they are sold for use in research. For information on purchasing a license to this product for purposes other than research, contact Life Technologies Corporation, 5781 Van Allen Way, Carlsbad, CA 92008 USA or outlicensing@thermofisher.com.

Applications

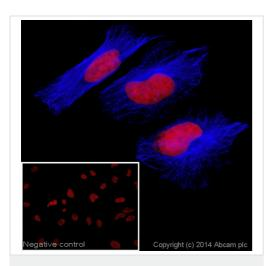
The Abpromise guarantee

Our Abpromise guarantee covers the use of ab175661 in the following tested applications.

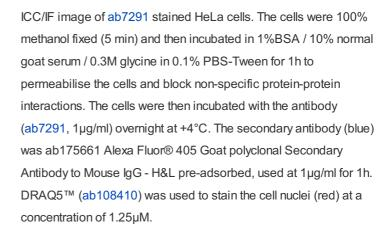
The application notes include recommended starting dilutions; optimal dilutions/concentrations should be determined by the end user.

Application	Abreviews	Notes
ICC/IF		1/200 - 1/1000. We recommend the use of a dedicated 405 filter for optimal results not the DAPI filter. The DAPI filter may not excite until the maximum emission peaks of Alexa Fluor [®] 405 dye (see difference below) Ex max: Alexa Fluor [®] 405 = 402nm / DAPI = 359nm Em max: Alexa Fluor [®] 405 = 421nm / DAPI = 461nm
ELISA		Use at an assay dependent concentration.
IHC-P		Use at an assay dependent concentration.
Flow Cyt		1/2000.
IHC-Fr		Use at an assay dependent concentration.

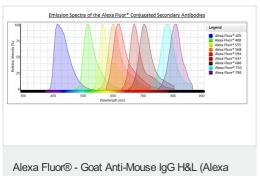
Images



Immunocytochemistry/ Immunofluorescence - Goat
Anti-Mouse IgG H&L (Alexa Fluor® 405)
preadsorbed (ab175661)



The negative control (inset) is a secondary-only assay to demonstrate low non-specific binding of the secondary antibody.



Alexa Fluor® - Goat Anti-Mouse IgG H&L (Alexa Fluor® 405) preadsorbed (ab175661)

Please note: All products are "FOR RESEARCH USE ONLY. NOT FOR USE IN DIAGNOSTIC PROCEDURES"

Our Abpromise to you: Quality guaranteed and expert technical support

- Replacement or refund for products not performing as stated on the datasheet
- Valid for 12 months from date of delivery
- Response to your inquiry within 24 hours
- We provide support in Chinese, English, French, German, Japanese and Spanish
- Extensive multi-media technical resources to help you

• We investigate all quality concerns to ensure our products perform to the highest standards

If the product does not perform as described on this datasheet, we will offer a refund or replacement. For full details of the Abpromise, please visit https://www.abcam.com/abpromise or contact our technical team.

Terms and conditions

• Guarantee only valid for products bought direct from Abcam or one of our authorized distributors